# **IMT WEEKLY UPDATE**





Enforcement



**216**Calls Received

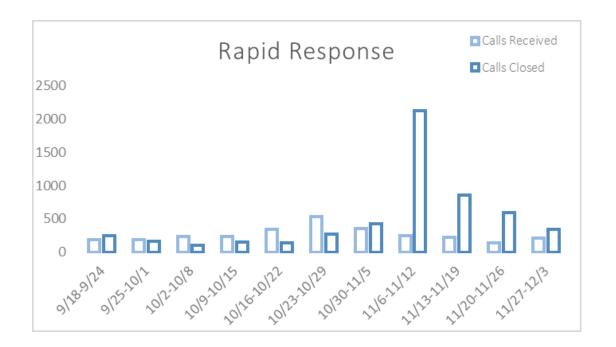
347

Calls Closed

153
Compliance Actions

909,400
Pounds of Trash Removed
1,026
Needles Removed

311 Call Activity	Calls	Calls	Avg Por Day		
511 Call Activity	Received	Closed	Avg Per Day		
Rapid Response Calls	216	347	31 (50)		
General Concern Calls	479	183			
Park/ Bike Trail Calls	72	69			
Total	767	599	Pounds Removed	Needles Removed	
Trash	387	278	909,400	1,026	
YEAR TO DATE	Calls Closed		Pounds Removed	Needles Removed	
	42,442		10,084,380	48,346	



Year to Date Breakdown				
500ft from School	384			
Blocking Sidewalk	7,114			
Park or Bike Trail	2,137			
Homeless Encampment Concern	18,226			
Trash	14,581			
Total	42,442			

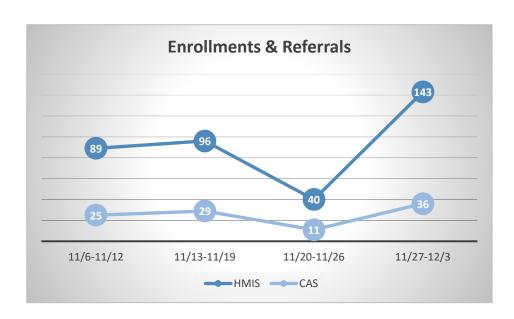


#### **ADDITIONAL METRICS**

#### **HMIS/ CAS Enrollments and Referrals**

**143** individuals enrolled into HMIS

**46** referred to the Coordinated Access System (CAS)



## CAS Activity as of 11/28 (System-wide)

2,424 Individuals Waitlisted for Shelter673 Families Waitlisted for Shelter

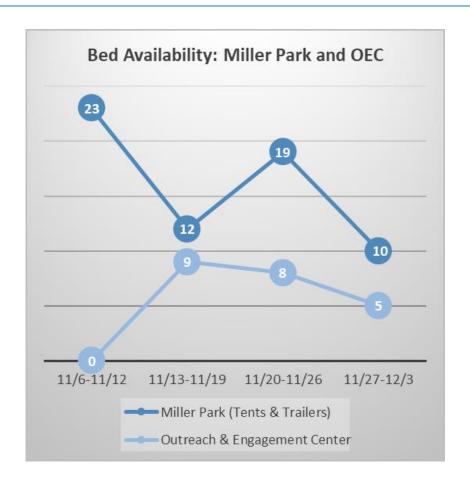
### **Miller Park Safegrounds**

**5** Tents

**5** Trailers

#### **Outreach & Engagement Center**

**5** Spaces



#### **ENFORCEMENT**

#### **IMPACT**

Calls Completed		Compliance Obtained				Involuntary	
311 Calls Closed	Rapid Response Call Locations	Coordinated Response Call Locations	Sidewalk Obstruction	Illegal Storage	Critical Infrastructure	Unlawful Camping	Involuntary Compliance Obtained
347	5	8	45	57	0	51	9

**279** individuals experiencing homelessness contacted

## **CODE ENFORCEMENT**

70 Vehicles Towed176 Tagged Vehicles1,627 Active Vehicle Cases

**111** Cases involving PEH

#### **YPCE PARK RANGERS**

0 Citations Issued69 311 Calls Responded To

